

# 3.1

- 1
- 2
  - 2.1
  - 2.2 eBay
  - 2.3 Amazon
  - 2.4 Ali Express
  - 2.5 WISH
  - 2.6 Shopify
- 3
  - 3.1
  - 3.2
  - 3.3
  - 3.4
  - 3.5
- 4
  - 4.1
  - 4.2
  - 4.3

# 1

--

# 2

# 2.1

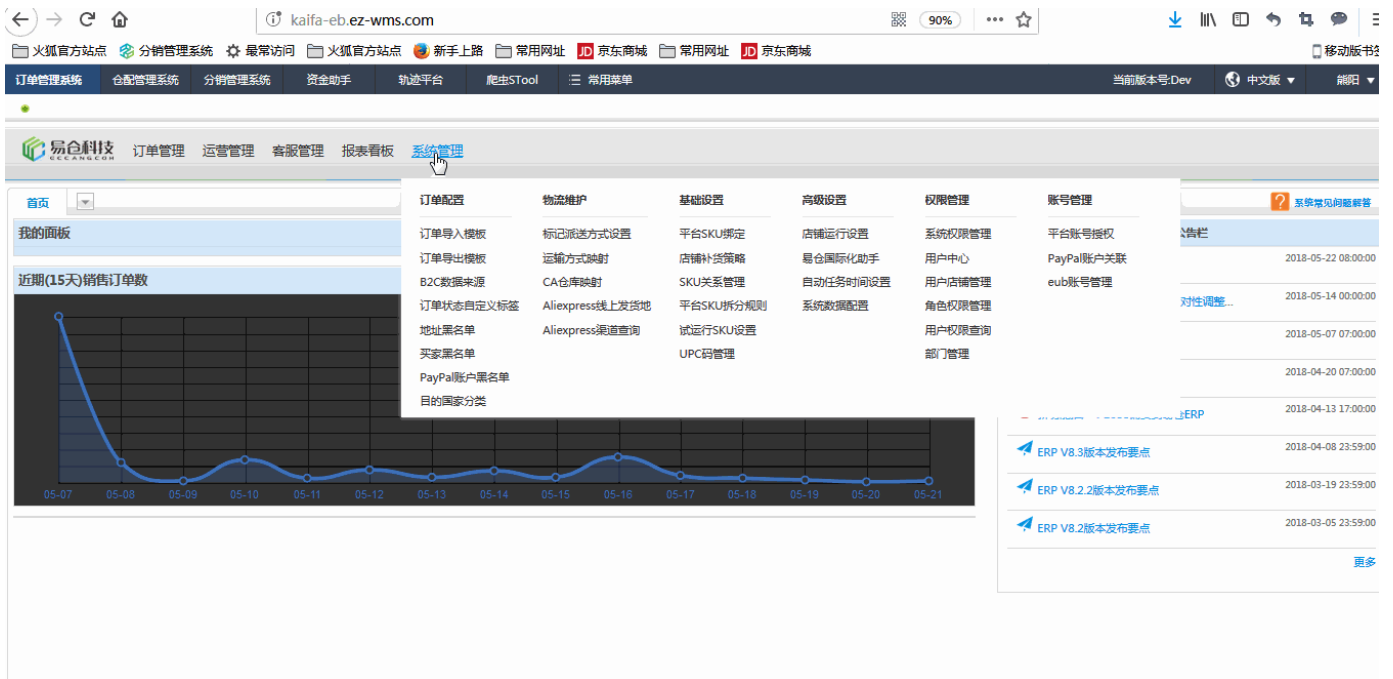
# 2.2 eBay

——eBayeBayToken

eBay

eBayeBay

ERPtoken



## 2.3 Amazon

amazonIDID

amazonIDIDamazon MWS

(CA): <https://developer.amazonservices.ca>

(US): <https://developer.amazonservices.com>

(MX): <https://developer.amazonservices.com.mx>

(DE): <https://developer.amazonservices.de>

(ES): <https://developer.amazonservices.es>

(FR): <https://developer.amazonservices.fr>

(IN): <https://developer.amazonservices.in>

(IT): <https://developer.amazonservices.it>

(UK): <https://developer.amazonservices.co.uk>

(JP): <https://developer.amazonservices.jp>

(CN): <https://developer.amazonservices.com.cn>

1) amazon

2) "I want to access my own Amazon seller account with MWS"

3)

4) token

"ID"Merchant ID(ID)

"ID"MWS Access Key ID(MWSID)

"Secret Key()

"ID

1 amazon

2 'I want to use an application to access my Amazon seller account with MWS.'

Application Name(): ECPHPScratchpad

Application's Developer account number(): 3037-7073-1962

ID,

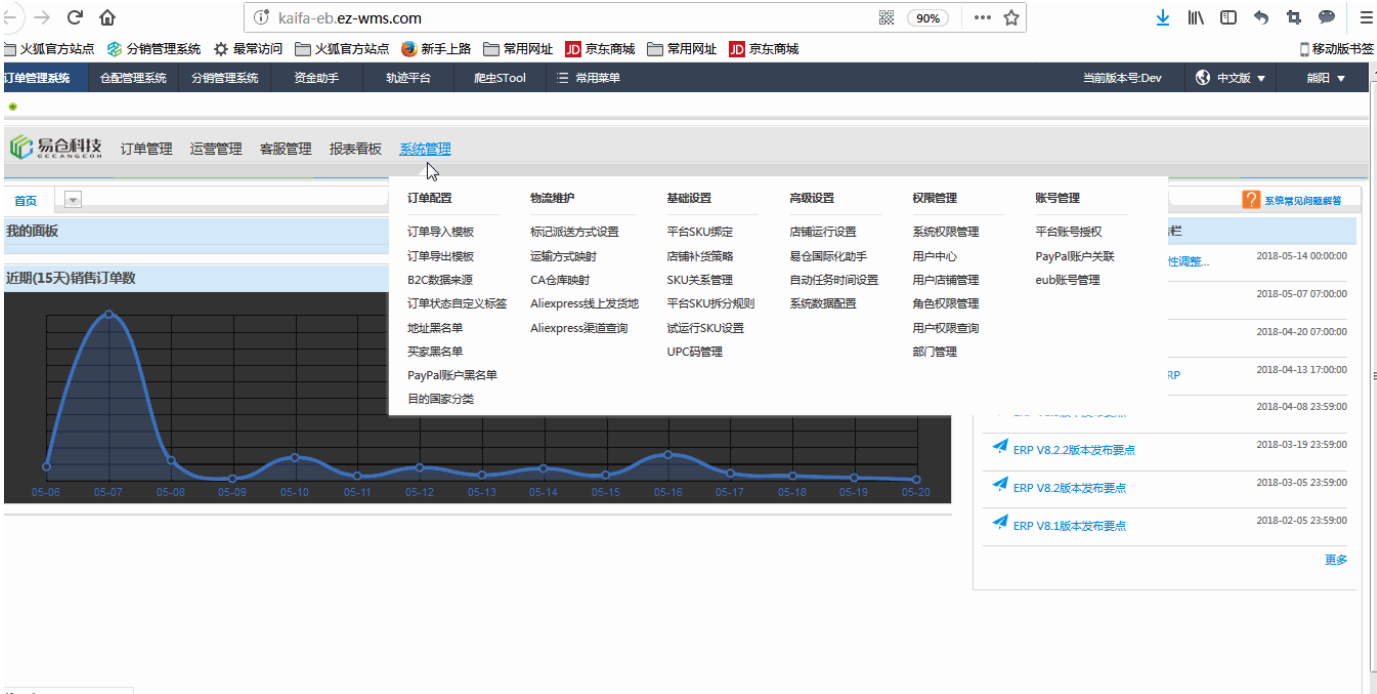
3037-7073-1962 (CA),(US)

2235-4625-5887 (GB),(DE),(ES),(FR),(IN),(IT)

3

"ID"Seller ID

"MWS Auth Token"MWS Auth Token



## 2.4 Ali Express

APP KeyAPP Signature

1)

<http://gw.api.alibaba.com/isv/index.htm>APP

APP1~2

APP""

ERP\_

ERP

ERP

Key

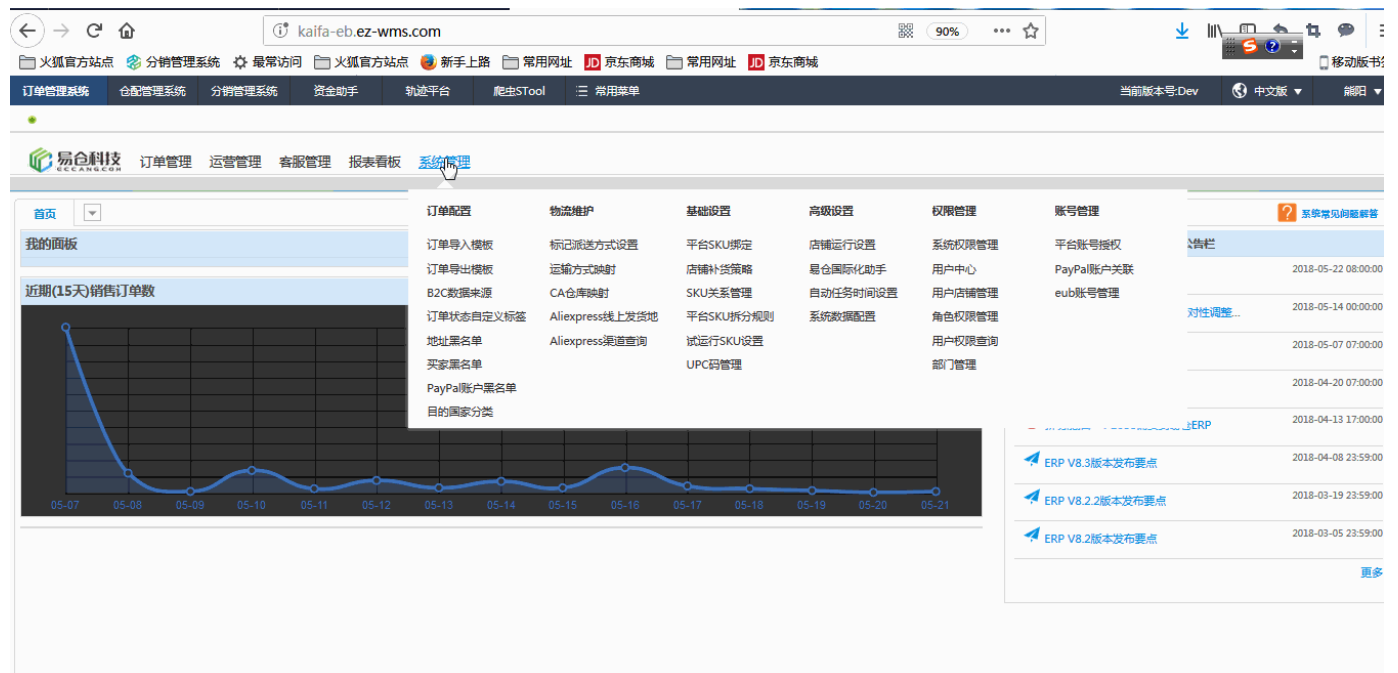
KeyAPP Key

APP Signature

ERPAPP KeyAPP SignatureERP

2) Token

3)



## 2.5 WISH

1firefox

2<sup>1433</sup>

3"Wish"

,API V2

3.1<sup>1433</sup>

62756273

1433

3.2wish

API(V2)

'eccangAPI'URL

"update"wish

3.3

1,2,3,4,idwish

"Access Token"(wish)

"Accept"

"Accept"

"()"

"Save"

4.

## 2.6 Shopify

shopify

app

app

app

**shop\_domain**

"save"

## 3

### 3.1

### 3.2

, ,

### 3.3

### 3.4

## 3.5

IDaliidownerAPIkeypasswordtokenkey

## 4

### 4.1

### 4.2

### 4.3